

# SERENADE

Net Contents:

# 264 Gallons (1000 L)



#### Can be Used for Organic Production

ACTIVE INGREDIENT:

TOTAL: 100.00%

\*Contains a minimum of 1 x 109 cfu/g of product

EPA Reg. No. 264-1152

EPA Est. 264-MEX-001

# **KEEP OUT OF REACH OF CHILDREN CAUTION**

BACILLUS SUBTILIS GROUP BM02 FUNGICIDE

For ADDITIONAL PRECAUTIONARY STATEMENTS and DIRECTIONS FOR USE:

See Inside Booklet, See FIRST AID STATEMENT on the back panel.

USE OF PRODUCT INDICATES ACCEPTANCE OF "CONDITIONS FOR SALE AND WARRANTY"

For MEDICAL And TRANSPORTATION Emergencies ONLY Call 24 Hours A Day 1-800-334-7577

For PRODUCT USE Information Call 1-866-99BAYER (1-866-992-2937)

Produced for Bayer CropScience LP 800 N. Lindbergh Blvd. St. Louis, MO 63167 Serenade® is a registered trademark of Bayer Group. ©2022 Bayer Group. All rights reserved.

Product of Mexico



#### FIRST AID

#### IF INHALED:

- . Move person to fresh air.
- If person is not breathing, call 911 or an ambulance, then give artificial respiration, preferably by mouth-to-mouth, if possible.
   Call a poison control center or doctor for further treatment advice.

In case of emergency call toll free the Bayer CropScience Emergency Response Telephone No. 1-800-334-7577.

Have a product container or label with you when calling a poison control center or doctor, or going for treatment.

#### PRECAUTIONARY STATEMENTS

# HAZARDS TO HUMANS AND DOMESTIC ANIMALS

- CAUTION
- Harmful if inhaled. Avoid breathing spray mist.
   Remove and wash contaminated clothing before reuse.

#### PERSONAL PROTECTIVE EQUIPMENT (PPE)

The PPE requirements below apply to both Worker Protection Standard (WPS) uses (in general, agricultural-plant uses are covered by the Worker Protection Standard (40 CFR Part 170)) and Non-WPS uses.

#### Applicators and other handlers must wear:

- Long-sleeved shirt and long pants
- · Waterproof or Chemical-resistant Gloves
- · Shoes plus socks
- Mixers/loaders and applicators must wear a minimum of a NIOSH-approved particulate filtering facepiece respirator with any N, R, or P filter; OR a NIOSH-approved elastomeric particulate respirator with any N, R, or P filter; OR a NIOSH-approved powered air- purifying respirator with an HE filter.

Repeated exposure to high concentrations of microbial proteins can cause allergic sensitization.

Follow manufacturer's instructions for cleaning and maintaining PPE. If no instructions are available, use detergent and hot water for washables. Keep and wash PPE separately from other laundry.

#### **ENGINEERING CONTROLS**

When handlers use closed systems, enclosed cabs, or aircraft in a manner that meets requirements listed in the Worker Protection Standard (WPS) for agricultural pesticides 40 CFR 170.607 (d)(e) and (f), the handler PPE requirements may be reduced or modified as specified in the WPS. MPORTANT: When reduced PPE is worn because a closed system is being used, handlers must be provided all PPE specified above for "applicators and other handlers" and have such PPE immediately available for use in an emergency, such as a spill or equipment break-down.

# USER SAFETY RECOMMENDATIONS

- Users should wash hands before eating, drinking, chewing gum, using tobacco or using the toilet.
- Users should remove clothing/PPE immediately if pesticide gets inside. Then wash thoroughly and put on clean clothing.

  Users should remove Clothing/PPE immediately if pesticide gets inside. Then wash thoroughly and put on clean clothing.

  Users should remove Clothing/PPE immediately if pesticide gets inside. Then wash thoroughly and put on clean clothing.
- Users should remove PPE immediately after handling this product. Wash the outside of gloves before removing. As soon as possible, wash thoroughly and change into clean clothing.

## ENVIRONMENTAL HAZARDS

For Terrestrial Use: Do not apply directly to water, or to areas where surface water is present or to intertidal areas below the mean high water mark. Do not contaminate water when disposing of equipment washwater or rinsate. Do not apply when weather conditions favor drift or run-off from treated areas.

#### CONDITIONS OF SALE AND LIMITATIONS OF WARRANTY AND LIABILITY

Read the entire Directions for Use, Conditions, Disclaimer of Warranties and Limitations of Liability before using this product. If terms are not acceptable, return the unopened product at once for a refund of the purchase price.

By using this product, user or buyer accepts the following Conditions, Disclaimer of Warranties, and Limitations of Liability. These terms may only be modified by a written document signed by a duly authorized representative of Bayer CropScience LP.

CONDITIONS: The directions for use of this product are believed to be adequate and must be followed carefully. However, it is impossible to

eliminate all risks associated with the use of this product. Crop injury, ineffectiveness or other unintended consequences may result because of such factors as weather conditions, presence of other materials, or the manner of use or application, all of which are beyond the control of Bayer CropScience LP. All such risks shall be assumed by the user or buyer. To the extent consistent with applicable law, all such risks shall be assumed by the user or buyer.

DISCLAIMER OF WARRANTIES: TO THE EXTENT CONSISTENT WITH APPLICABLE LAW, BAYER CROPSCIENCE LP MAKES NO OTHER WARRANTIES, EXPRESS OR IMPLIED, OF MERCHANTABILITY, OR OF FITNESS FOR A PARTICULAR PURPOSE OR OTHERWISE, THAT EXTEND BEYOND THE STATEMENTS MADE ON THIS LABEL. No agent of Bayer CropScience LP is authorized to make any warranties beyond those contained herein or to modify the warranties contained herein. TO THE EXTENT CONSISTENT WITH APPLICABLE LAW, BAYER CROPSCIENCE LP DISCLAIMS ANY LIABILITY WHATSOEVER FOR SPECIAL, INCIDENTAL, OR CONSEQUENTIAL DAMAGES RESULTING FROM THE USE OR HANDLING OF THIS PRODUCT.

LIMITATIONS OF LIABILITY: TO THE EXTENT CONSISTENT WITH APPLICABLE LAW THE EXCLUSIVE REMEDY OF THE USER OR BUYER FOR ANY

AND ALL LOSSES, INJURIES OR DAMAGES RESULTING FROM THE USE OR HANDLING OF THIS PRODUCT, WHETHER IN CONTRACT, WARRANTY,
TORT, NEGLIGENCE, STRICT LIABILITY, OR OTHERWISE, SHALL NOT EXCEED THE PURCHASE PRICE PAID, OR AT BAYER CROPSCIENCE LP'S
ELECTION, THE REPLACEMENT OF PRODUCT.

#### **DIRECTIONS FOR USE**

It is a violation of Federal law to use this product in a manner inconsistent with its labeling.

Read the entire label before using this product.

Do not apply this product in a way that will contact workers or other persons, either directly or through drift. Only protected handlers may be in the area during application. For any requirements specific to your State or Tribe, consult the State or Tribal agency responsible for pesticide regulation. For use only as described on the labeling. Not for isolation or deformulation. Do not culture.

#### AGRICULTURAL USE REQUIREMENTS

Use this product only in accordance with its labeling and with the Worker Protection Standard, 40 CFR part 170. This Standard contains requirements for the protection of agricultural workers on farms, forests, nurseries, and greenhouses and handlers of agricultural pesticides. It contains requirements for training, decontamination, and emergency assistance. It also contains specific instructions and exceptions pertaining to the statements on this label about personal protective equipment (PPE), notification to workers, and restricted-entry interval.

The requirements in this box only apply to uses of this product that are covered by the Worker Protection Standard.

Do not enter or allow worker entry into treated areas during the restricted entry interval (REI) of 4 hours.

Exception: If the product is soil injected or soil incorporated, the Worker Protection Standard under certain circumstances, allows workers to enter the treated area if there will be no contact with anything that has been treated.

For early entry into treated areas that is permitted under the Worker Protection Standard and that involves contact with anything that has been treated, such as plants, soil, or water, wear:

- Coveralls
- · Waterproof or Chemical-resistant Gloves
- Shoes plus socks

#### NON-AGRICULTURAL USE REQUIREMENTS

The requirements in this box apply to uses that are NOT within the scope of the Worker Protection Standard for agricultural pesticides (40 CFR Part 170). The Worker Protection Standard (WPS) applies when this product is used to produce agricultural plants on farms, forests, nurseries or greenhouses.

Post-harvest applications:

Post-harvest treatment of harvested agricultural plants does not fall within the scope of the WPS. An agricultural plant is considered harvested when 1) a desirable portion of the agricultural plant (seed, fruit, flower, stem, foliage, or roots) is detached from its parent or 2) a whole agricultural plant is separated from its growth media (soil, water, or other media).

Keep unprotected persons from handling portions of harvested agricultural plants that have been treated until sprays have dried.

For commercial treatment of plants that are in progressing agricultural plants that have been treated until sprays have dried.

For commercial treatment of plants that are in ornamental gardens, parks, golf courses, and public or residential turf and grounds, and that are intended only for aesthetic purposes or climatic modification, Keep unprotected persons out of treated areas until sprays have dried.

#### PRODUCT INFORMATION

SERENADE® ASO: is a broad spectrum fungicidal and bactericidal product for the control or suppression of many important plant diseases. The level of control is dependent on various environmental factors, host factors, disease pressure, and coverage of target host.

- Apply Serenade ASO as a soil drench or foliar spray alone, in alternating spray programs, or in tank mixes with other registered crop
  protection products.
- Apply Serenade ASO with spray equipment commonly used for making ground, aerial, and chemigation applications.
- For improved performance, use Serenade ASO in a tank-mix or rotational program with other registered fungicides and bactericides.
   Adjust the application rate and/or spray intervals of Serenade ASO according to the application instructions depending upon disease
- pressure. Heavy rainfall or irrigation shortly after application may require retreatment.

  To enhance performance, consider adding a surfactant, known to be safe to the target crop, to the spray tank to improve penetration and coverage of above-ground portions of the plant.
- Serenade ASO is most effectively used in a preventive disease management program.

#### APPLICATION INSTRUCTIONS

#### Aerial

This product can be applied by aerial application. Refer to the Spray Drift Managment section of this label for additional directions and precautions. Use the application rate, indicated for the appropriate crop in the Application Rate tables of this label, in sufficient water to achieve thorough coverage, typically between 3 – 20 gallons of water per acre depending upon the crop.

#### Ground

This product can be applied by commonly used ground equipment, such as hose-end, pressurized, greenhouse and hand-held sprayers. Consult spray nozzle and accessory documentation for specific information on proper equipment calibration. Maintain agitation during mixing and application to ensure uniform product suspension. Thorough coverage of all foliage and/or soil surfaces is essential for effective disease control or suppression. Use the application rate indicated in the Specific Crop Directions tables of this label, in sufficient water to achieve thorough coverage. Overall, to achieve good coverage, use proper spray pressure, gallonage per acre, nozzles, nozzle spacing and ground speed.

### Chemigation

This product can be applied through sprinkler (center pivot, lateral move, end tow, side (wheel) roll, traveler, solid set or hand move) or drip-type irrigation systems. Refer to the Chemigation section of this label for additional directions and precautions. Maintain agitation during mixing and application to ensure uniform product suspension. Use the application rate, indicated for the appropriate crop in the Application Rate tables for this label, in sufficient water to achieve throrough coverage.

#### USE RESTRICTIONS

- Do not apply when wind speed favors drift beyond the area intended for treatment.
- Remove scale, pesticide residues, and other foreign matter from the chemical supply tank and entire injector system. Flush with clean water. Failure to provide a clean tank, void of scale or residues, may cause Serenade ASO to lose effectiveness or strength.
- Do not combine Serenade ASO with pesticides, surfactants, or fertilizers for application through chemigation equipment unless prior experience has shown the combination physically compatible, effective, and non-injurious under conditions of use. Serenade ASO has not been fully evaluated for compatibility with all of these.
- Conduct a spray compatibility test if mixture with other pesticides, surfactants, or fertilizers is planned.

# FUNGICIDE RESISTANCE MANAGEMENT RECOMMENDATIONS

SERENADE ASO contains an active ingredient with a mode of action classified as a Group 44 Fungicide, i.e., a Microbial fungicide.

- Integrate Serenade ASO into an overall disease and pest management strategy. Follow practices known to reduce disease development.
- Consult local agricultural authorities for specific IPM strategies developed for your crop(s) and location.
- Be sure use of this product conforms to resistance management strategies, which may include rotating and/or tank mixing with other! products with different modes of action.

#### CHEMIGATION

#### Types of irrigation systems

- Apply this product only through the following types of equipment:
- Sprinkler irrigation systems including center pivot, lateral move, end tow, side (wheel) roll, traveler, solid set or hand move)
- Drip-type and micro-jet irrigation systems.
- Do not apply this product through any other type of irrigation system.

Maintain agitation during mixing and application to ensure uniform product suspension. Use the application rate indicated in the Specific Crop.

# Directions tables of this label, in sufficient water to achieve thorough coverage.

Uniform Water Distribution and System Calibration The chemigation system must provide uniform distribution of treated water. Crop injury or lack of effectiveness can result from non-uniform distribution of treated water. The chemigation system must be calibrated to uniformly apply the rates specified in crop-specific label sections. If you have questions about calibration, you should contact State Extension Service specialists, equipment manufacturers, or other experts,

Chemigation Monitoring A person knowledgeable of the chemigation system and responsible for its operation, or under the supervision of the responsible person, shall shut the system down and make necessary adjustments should the need arise.

The system must contain a functional check valve, a vacuum relief valve, and a low-pressure drain appropriately located on the irrigation pipeline

#### Required System Safety Devices

to prevent water source contamination from backflow. The pesticide injection pipeline must contain a functional automatic quick-closing check valve to prevent the flow of fluid back toward the injection pump. The pesticide injection pipeline must also contain a functional, normally closed, solenoid-operated valve located on the intake side of the injection pump and connected to the system interlock to prevent fluid from being withdrawn from the supply tank when the irrigation system is either automatically or manually shut down. The system must contain functional interlocking controls to automatically shut off the pesticide injection pump when the water pump motor stops. The irrigation line or water pump must include a functional pressure switch, which will stop the water pump motor when the water pressure decreases to the point where pesticide! distribution is adversely affected. Systems must use a metering pump such as a positive displacement injection pump (e.g. diaphragm pump). effectively designed and constructed of materials that are compatible with pesticides and capable of being fitted with a system interlock.

#### Using Water From Public Water Systems

Do not connect an irrigation system (including greenhouse systems) used for pesticide application to a public water system unless the pesticide label-prescribed safety devices for public water systems are in place.

Public water system means a system for the provision to the public of piped water for human consumption if such system has at least 15 service connections or regularly serves an average of at least 25 individuals daily at least 60 days out of the year. Chemigation systems

connected to public water systems must contain a functional, reduced-pressure zone (RPZ), back-flow preventer or the functional equivalent in the water supply line upstream from the point of pesticide introduction. As an option to the RPZ, the water from the public water system should be discharged into a reservoir tank prior to pesticide introduction. There shall be a complete physical break (air gap) between the outlet end of the fill pipe and the top or overflow rim of the reservoir tank of at least twice the inside diameter of the fill pipe. The pesticide injection pipeline must contain a functional, automatic quick-closing check valve to prevent the flow of fluid back toward the injection pump. The pesticide injection pipeline must contain a functional normally closed solenoid-operated valve located on the intake side of the injection pump and connected to the system interlock to prevent fluid from being withdrawn from the supply tank when the irrigation system is either automatically or manually shut down. The system must contain functional interlocking controls to automatically shut off the pesticide injection pump when the water pump motor stops or in cases where there is no water pump, when the water pressure decreases to the point where pesticide distribution is adversely affected. Systems must use a metering pump such as a positive displacement injection pump (e.g. diaphragm pump) effectively designed and constructed of materials that are compatible with pesticides and capable of being fitted with a system interlock.

#### Injection for Chemigation

Inject the specified dosage of SERENADE ASO into the irrigation main water stream: (1) through a constant flow, metering device; (2) into the center of the main line flow via a pivot tube or equivalent; (3) at a point ahead of at least one, right-angle turn in the main stream flow such that thorough mixing with the irrigation water is ensured.

Center Pivot. Lateral Move. End Tow. and Traveler Irrigation Equipment (Use only with electric or oil hydraulic drive systems that provide a

uniform water distribution)

- Determine size of area to be treated.
   Determine the time required to apply no more than 1/4 inch of water (6,750 gallons water per acre) over the area to be treated when the system and injection equipment are operated at normal pressures specified by the equipment manufacturer. Run system at 80 to 95% of
- manufacturer's rated capacity.
- Using only water, determine the injection pump output when operated at normal line pressure.
- Determine the amount of Serenade ASO fungicide required to treat area.
- Add required amount of Serenade ASO fungicide and sufficient water to meet the injection time requirements of the solution tank.
- Maintain constant solution tank agitation during the injection period.
- Maintain constant solution tank agitation during the injection period
   Stop injection equipment after treatment is completed. Continue to
- Stop injection equipment after treatment is completed. Continue to operate the system until Serenade ASO fungicide solution has cleared the sprinkler head.

#### Solid Set, Side (Wheel) Roll, and Hand Move Irrigation Equipment

- Determine acreage covered by sprinkler.
- Fill injector solution tank with water and adjust flow rate to use contents over a 10- to 30-minute interval.
- Determine the amount of Serenade ASO fungicide required to treat area.

  Add the required amount of Seconds ASO fungicide into the same quant
- Add the required amount of Serenade ASO fungicide into the same quantity of water used to calibrate the injection equipment.
- Maintain constant solution tank agitation during the injection period.
- during calibration.
  Inject Serenade ASO fungicide at the end of the irrigation cycle or as a separate application to maximize foliar fungicide retention.
- Stop injection equipment after treatment is completed. Continue to operate the system until Serenade ASO fungicide solution has cleared the
- Stop injection equipment after treatment is completed. Continue to operate the system until Serenade ASO fungicide solution has cleared the last sprinkler head.

Operate system at normal pressures specified by the manufacturer of the injection equipment and used for the time interval established

# Flushing and Cleaning the Chemical Injection System

At the end of the application period, allow time for all lines to flush the pesticide through all nozzles or emitters before turning off irrigation water. To ensure the lines are flushed and free of pesticides, a dye indicator may be injected into the lines to mark the end of the application period.

In order to apply pesticides accurately, the chemical injection system must be kept clean, free of chemical or fertilizer residues and sediments. Refer to your owner's manual or ask your equipment supplier for the cleaning procedure for your injection system.

#### SPRAY DRIFT MANAGEMENT

The interaction of many equipment and weather related factors determine the potential for spray drift. The applicator is responsible for considering all of these factors when making application decisions. Consult the local Cooperative Extension for additional information. Avoiding spray drift is the responsibility of the applicator.

#### Droplet Size

Use the largest droplet size which provides sufficient control and coverage. Higher flow nozzles and lower pressures will produce larger droplets and minimize drift. Low drift and air induction nozzles will provide lower drift potential. Use larger droplet size when applying in hot dry conditions (droplet evaporation is higher under these conditions, thus reducing the effective droplet size and increasing drift potential).

#### Wind Speed

'Drift potential increases at wind speeds of less than 3 mph (due to inversion potential) or more than 10 mph. Applications during gusty or calm wind conditions should be avoided. However, many factors, including droplet size, canopy and equipment specifications determine drift potential at any given wind speed. For applications made in-furrow or below soil-level, wind speed restrictions are not applicable.

#### Temperature Inversions

Drift potential is high during temperature inversions and applications should be avoided under these conditions. Temperature inversions are common on nights with limited cloud cover and light to no wind. They begin to form as the sun sets and often continue into the morning. Their presence can be indicated by ground fog. If fog is not present, inversions can also be identified by the movement of smoke or dust from a ground source -- smoke or dust that layers and moves laterally in a concentrated cloud (under low wind conditions) indicates an inversion.

Sensitive Areas When applying adjacent to residential areas, bodies of water, habitats known to have threatened or endangered species, or non-target crops drift can be minimized to these areas by making application when the wind is direction is away from these areas.

Where states or local authorities have more stringent regulations, they should be observed.

# Airblast (Air Assist) Applications for Tree Crops and Vinevards

'Airblast sprayers carry droplets into the canopy of trees/vines via a radially, or laterally directed air stream. Follow the following specific drift management practices:

- Adjust deflectors and aiming devices so that spray is only directed into the canopy:
- Block off upward pointed nozzles when there is no overhanging canopy: Use only enough air volume to penetrate the canopy and provide good coverage:
- Do not allow the spray to go beyond the edge of the cultivated area (i.e., turn off sprayer when turning at end rows):
- Only spray inward, toward the orchard or vineyard, for applications to the outside rows.

#### Aerial Applications

- Mount the spray boom on the aircraft so as to minimize drift caused by wing tip vortices.
- The minimum practical boom length should be used, and should not exceed 75% of the wing span or rotor diameter.
- Applications should not be made at a height greater than 10 feet above the top of the largest plants unless a greater height is required for aircraft safety.

#### COMPATIBILITY TESTING AND TANK MIX PARTNERS

Compatibility Serenade ASO is physically and biologically compatible with many commonly used pesticides, fertilizers, adjuvants, and surfactants but has not been fully evaluated with all of these. To ensure compatibility of tank-mix combinations, evaluate them prior to use as follows: Using a suitable container, add proportional amounts of product to water. Add wettable powders first, followed by water dispersible granules, then by liquid flowables, and lastly, emulsifiable concentrates. Mix thoroughly and let stand for at least five minutes, If the combination stays mixed or can be remixed, it is physically compatible. Test the combination on a small portion of the crop to be treated to ensure that a phytotoxic response does not occur as a result of application.

Do not combine Serenade ASO with pesticides, surfactants, or fertilizers with which there has been no previous experience or use demonstrating that they are physically compatible, effective, and non-injurious under your use conditions.

#### Order of Mixina

Serenade ASO may be tank-mixed with other registered pesticides to enhance plant disease control or suppression. This product cannot be mixed with any product with a prohibition against such mixing. When tank-mixing Serenade ASO with other registered pesticides, always read and follow all use directions, restrictions, and precautions of both Serenade ASO and the tank-mix partner(s). Use of the resulting tank mix must be in accordance with the more restrictive label limitations and precautions. Do not exceed label dosage rates.

- Partially fill the spray tank with clean water and begin agitation.
- 2. Add the specified amount of Serenade ASO
- 3. Finish filling the tank to the volume necessary to obtain the proper spray concentration.

It is critical that the spray solution be agitated during mixing and application to assure a uniform suspension. Do not allow spray mixture to stand overnight or for prolonged periods. Maintain a spray solution pH between 4.5 and 8.5.

#### SPECIFIC CROP DIRECTIONS

#### CROP USE DIRECTIONS

- Serenade ASO has a 0-Day Pre-Harvest Interval for all crops contained on this label.
- For improved performance under moderate to severe disease pressure, use the stated higher rates and reduced spray intervals and reduced spray intervals as stated or use Serenade ASO in a tank-mix or rotational program with other registered fungicides.

Serenade ASO may be applied as a foliar spray or soil treatment in Greenhouses. See foliar spray and soil treatment application instructions. Crop safety has not been confirmed on all cultivars. Plant compatibility testing is recommended when first using under your greenhouse conditions.

#### Foliar Spray Application Instructions

Greenhouse Application Instructions

Begin applications when environmental conditions are conducive to disease development and repeat as needed.

#### Soil Treatment Application Instructions

Serenade ASO is a broad spectrum fungicide and bactericide for the prevention, suppression and control of soil borne diseases on a wide range of horticultural and broadacre crops. For all crops. Serenade ASO may be applied as a soil surface drench, shanked-in, side-dress, injected and in-furrow at any time.

# Preventative Applications for Plant Health and Optimum Disease Control

Serenade ASO provides benefits which can result in healthier plants. Serenade ASO colonizes plants, preventing the establishment of disease-causing fungi and bacteria. As the plant's root system develops, the bacteria in Serenade ASO, formulated and provided at optimized levels, grow with the roots, providing protection throughout the growing season and resulting in the establishment of a vigorous! root system, Improved plant health may help the host plant tolerate environmental stresses such as drought, heat, and cold temperatures, Serenade ASO improves plant utilization of nitrogen, phosphorus, potassium, other micronutrients and iron and can increase the host plant's

tolerance to infections. Overall increased plant health may improve crop vigor, yields and quality, especially under stressful conditions.

ARTICHOKES – FOLIAR APPLICATION		
Target Diseases	Rate (qt/acre)	Rate when Tank Mixed (qt/acre)
Bacterial Crown Rot - Erwinia chrysanthemi		
Gray Mold - Botrytis spp.	2 - 4	1 - 4
Powdery Mildew - Leveillula taurica		

ARTICHOKES – SOIL APPLICATION		
Target Diseases	Rate (qt/acre)	Rate when Tank Mixed (qt/acre)
Pythium spp.	2 - 4	1 - 4
Verticillium snn	2 - 4	1 - 4

	Rate	Rate when Tank Mixed
Target Diseases	(qt/acre)	(qt/acre)
Botrytis Blight - Botrytis cinerea	0.4	4.4
Rust - Puccinia asparagi	2 - 4	1 - 4
ASPARAGUS – SOIL APPLICATION		
Target Diseases	Rate (qt/acre)	Rate when Tank Mixed (qt/acre)
Phytophthora spp.		
Verticillium spp.	2 - 4	1 - 4
BERRY – FOLIAR APPLICATION		
Includes cultivars, varieties and/or hybrids of these commodities.		
Target Diseases	Rate (qt/acre)	Rate when Tank Mixed (qt/acre)
Alternaria Fruit Rot* - Alternaria tenuissima		
Anthracnose Fruit Rot - Colletotrichum gloeosporioides,		
Colletotrichum acutatum		
Bacterial Canker - Pseudomonas spp.		
Botrytis Blight - Botrytis cinerea		
Downy Mildew - Peronospora sparse	2 - 4	1 - 4
Leaf Rust* - Pucciniastrum vaccinii	2-4	1-4
Mummy Berry - Monilinia vaccinii-corymbosi		
Phomopsis - Phomopsis vaccinii		
Powdery Mildew - Microsphaera alni		
Sooty Mold* - Misc. fungi		
*NOT FOR USE IN CALIFORNIA		
BERRY – SOIL APPLICATION Includes cultivars, varieties and/or hybrids of these commodities.		
metades caltivals, varieties and/or hybrids of these commodities.	Rate	Rate when Tank Mixed
Target Diseases	(qt/acre)	(qt/acre)
Armillaria Root Rot* - Armillaria mellea		
Fusarium spp.		
Phytophthora Root Rot - Phytophthora spp.		
Pythium spp.	2 - 4	1 - 4
Rhizoctonia spp.		
Verticillium spp.		
*NOT FOR USE IN CALIFORNIA		
Verticillium spp.		

BRASSICA (COLE) LEAFY VEGETABLES – FOLIAR APPLICATION Includes cultivars, varieties and/or hybrids of these commodities.		
Target Diseases	Rate (qt/acre)	Rate when Tank Mixed (qt/acre)
Alternaria Leaf Spot - Alternaria spp.		
Anthracnose - Colletotrichum higginsianum		
Bacterial Leaf Spot and Bacterial Blight - Pseudomonas spp		
Bacterial Rot - Erwinia spp.		
Black Rot - Xanthomonas campestris		
Cercospora Leaf Spot - Cercospora brassicicola	2 - 4	1 - 4
Downy Mildew - Peronospora spp.		
Southern Blight - Sclerotium rolfsii		
Pin Rot - Alternaria spp.		
Powdery Mildew - Erysiphe polygoni		
Xanthomonas Leaf Spot - Xanthomonas campestris		
BRASSICA (COLE) LEAFY VEGETABLES – SOIL APPLICATION Includes cultivars, varieties and/or hybrids of these commodities.		
Target Diseases	Rate	Rate when Tank Mixed
Clubroot - Plasmodiophora brassicae	(qt/acre)	(qt/acre)
•		
Fusarium spp.		
Macrophomina spp.		
Pythium spp.	2 - 4	1 - 4
Phytophthora spp.		
Rhizoctonia spp.		
Verticillium spp.		
BULB VEGETABLES – FOLIAR APPLICATION		
Includes cultivars, varieties, and/or hybrids of these commodities.		
Target Diseases	Rate (gt/acre)	Rate when Tank Mixed (qt/acre)
Bacterial Leaf Streak - Pseudomonas spp.	(40,0016)	(40,0016)
Botrytis Neck Rot - Botrytis spp.		
Botrytis Leaf Blight - Botrytis squamosa		
Downy Mildew - Peronospora spp.		
Onion Purple Blotch - <i>Alternaria porri</i>	2 - 4	1 - 4
•		
Powdery Mildew - Erysiphe spp.		
Rust - <i>Puccinia porri</i> Xanthomonas Leaf Blight <i>- Xanthomonas</i> spp.		
	1	1

\_\_\_\_\_

\_\_\_\_\_

Includes cultivars, varieties, and/or hybrids of these commodities.		
Target Diseases	Rate (qt/acre)	Rate when Tank Mixed (qt/acre)
Fusarium spp.		
Phytophthora spp.		
Pink Root - Phoma spp.		
Pythium spp.	2 - 4	1 - 4
Rhizoctonia spp.		
Verticillium spp.		
CEREAL GRAINS – FOLIAR APPLICATION (Including Forage, Fodder Or Si Includes cultivars, varieties and/or hybrids of these commodities.	traw From Cereal Grain	s)
	Rate	Rate when Tank Mixed
Target Diseases	(qt/acre)	(qt/acre)
Bacterial Blight and Streak - Xanthomonas spp.		
Blast* - Pyricularia oryzae		
Brown Rot, Leaf Spots - <i>Cercospora</i> spp.		
Common Rust - Puccinia sorghi		
Northern Leaf Blight* - Exserohilum turcicum		
Powdery Mildew - Erysiphe graminis		
Sclerotinia sclerotiorum	0.5 - 2	0.5 - 2
Sheath Spot - Rhizoctonia oryzae		
Sheath Blight - Rhizoctonia solani		
Smut* - Tilletia barclayena Southern Leaf Blight* - Bipolaris maydis, Cochliobolus heterostrophus		
Southern Lear Bright" - <i>Bipolaris mayurs, Cochrobolus heterostrophus</i> Stem Rot - <i>Sclerotium oryzae</i>		
Tan Spot* - Pyrenophora tritici-repentis		
*NOT FOR USE IN CALIFORNIA		
CEREAL GRAINS – SOIL APPLICATION (Including Forage, Fodder Or Stra	w From Cereal Grains)	·
Includes cultivars, varieties and/or hybrids of these commodities.		
Target Diseases	Rate (qt/acre)	Rate when Tank Mixed (qt/acre)
Bakanae* - Gibberella fujikuroi		
Fusarium spp.		
Macrophomina spp.		
тасторнонна эрр.		
Phytophthora spp.	0.5.0	0.5.0
	0.5 - 2	0.5 - 2
Phytophthora spp.	0.5 - 2	0.5 - 2

Verticillium spp.
\*NOT FOR USE IN CALIFORNIA

				Rate	Rate when Tank Mixed
	Target Diseases			(qt/acre)	(qt/acre)
Alternaria Leaf Spot - Alterna	aria alternata				
Bacterial Blast - Pseudomona	as syringae				
Citrus Canker - Xanthomonas	s spp.				
Greasy Spot - Mycosphaerell	a citri			2 - 4	1 - 4
Melanose - Diaporthe citri					
Post Bloom Fruit Drop - Colle	etotrichum acutatum				
Scab - Elsinoe fawcetti					
CITRUS FRUITS – SOIL AP ncludes cultivars, varieties ar		modities.			
	Target Diseases			Rate (qt/acre)	Rate when Tank Mixed (qt/acre)
F <i>usarium</i> spp.	<i>Pythium</i> s	• •			
<i>Macrophomina</i> spp.	Rhizocton	• • • • • • • • • • • • • • • • • • • •		2 - 4	1 - 4
Phytophthora spp.	Verticilliui	n spp.			
Citrus Application Instruction		. 4	Laluana	h	. di
Serenade ASO drench rate for the trunk. Make applications i					
	Rate per Acre	Trees	FΙι	uid ounces / Tree	
	2 qt rate	140 trees		0.46 fl oz	
	3 qt rate	140 trees		0.69 fl oz	
	4 qt rate	140 trees		0.92 fl oz	
Serenade ASO rates for maturates systems.	<u>ire citrus</u> . Apply 3 to 4 qua	arts per acre as a soil drei	nch or	chemigated injection t	through micro-jet irrigation

GUFFEE - FULIAR APPLICATION		
Target Diseases	Rate (qt/acre)	Rate when Tank Mixed (qt/acre)
Bacterial Blight - Pseudomonas syringae		
Coffee Berry Disease* - Colletotrichum coffeanum	0.4	
Coffee Rust* - Hemileia vastatrix	2 - 4	1 – 4
*NOT FOR USE IN CALIFORNIA		

Target Diseases	Rate (gt/acre)	Rate when Tank Mixed (qt/acre)
Fusarium spp.	(40 0010)	(quasio)
Phytophthora spp.		
Pythium spp.	2 - 4	1 – 4
Rhizoctonia spp.		
Verticillium spp.		
COTTON – FOLIAR APPLICATION		
	Rate	Rate when Tank Mixed
Target Diseases	(qt/acre)	(qt/acre)
Bacterial blight - Xanthomonas spp.	2 - 4	1 - 4
COTTON – SOIL APPLICATION		
	Rate	Rate when Tank Mixed
Target Diseases	(qt/acre)	(qt/acre)
Fusarium spp.		
Pythium spp.		
Phytophthora spp.	2 - 4	1 - 4
Rhizoctonia spp.		
Verticillium spp.		
CUCURBIT VEGETABLES – FOLIAR APPLICATION Includes cultivars, varieties and/or hybrids of these commodities.		
•	Rate	Rate when Tank Mixed
Target Diseases	(qt/acre)	(qt/acre)
Angular Leaf Spot - Pseudomonas syringae		
Anthracnose - Colletotrichum lagenarium		
Bacterial Fruit Blotch - Acidovorax avenae	2 - 4	1 - 4
Downy Mildew - Pseudoperonospora cubensis Gummy Stem Blight - Didymella bryoniae		
Powdery Mildew - Erysiphe spp., Sphaerotheca spp.		

Target Diseases	Rate (qt/acre)	Rate when Tank Mixed (qt/acre)
Fusarium spp.		
Macrophomina spp.		
Monosporascus cannonballus*		
Phytophthora spp.	2 - 4	1 - 4
Pythium spp.	2 - 4	1-4
Rhizoctonia spp.		
Verticillium spp.		
*NOT FOR USE IN CALIFORNIA		
FRUITING VEGETABLES – FOLIAR APPLICATION		
Includes cultivars, varieties and/or hybrids of these commodities.		
Target Diseases	Rate (qt/acre)	Rate when Tank Mixed (qt/acre)
Anthracnose - Colletotrichum spp.		
Bacterial Canker - Clavibacter michiganensis		
Bacterial Speck - Pseudomonas syringae pv. tomato		
Bacterial Spot - Xanthomonas spp.		
Buck-Eye Rot* - Phytophthora parasitica		
Early Blight - Alternaria solani	2 - 4	1 - 4
Gray Mold - Botrytis cinerea		
Late Blight - Phytophthora infestans		
Powdery Mildew - Leveillula taurica		
Southern blight - Sclerotium rolfsii		
Target Spot - Corynespora cassiicola		
*NOT FOR USE IN CALIFORNIA		
FRUITING VEGETABLES – SOIL APPLICATION		
Includes cultivars, varieties and/or hybrids of these commodities.	Rate	Rate when Tank Mixed
Target Diseases	(qt/acre)	(qt/acre)
Fusarium spp.	. ,	
Macrophomina spp.		
Phytophthora spp.		
Pythium spp.	2 - 4	1 - 4
Rhizoctonia spp.		
Southern blight - Sclerotium rolfsii		
Verticillium spp.		

Target Diseases	Rate (qt/acre)	Rate when Tank Mixed (qt/acre)
Black Rot - Guignardia bidwellii		
Downy Mildew - Plasmopara viticola		
Eutypa - <i>Eutypa lata</i> Gray Mold - <i>Botrytis cinerea</i>	2 - 4	1 - 4
Phomopsis - Phomopsis viticola	2 - 4	1 - 4
Powdery Mildew - Uncinula necator		
Sour Rot Complex		
GRAPE – SOIL APPLICATION		
Target Diseases	Rate (qt/acre)	Rate when Tank Mixed (qt/acre)
Armillaria Root Rot - Armillaria mellea	(40.0016)	(40 0010)
Fusarium spp.		
Oak Root Fungus*		
Phytophthora spp.		
Pythium spp.	2 - 4	1 - 4
Rhizoctonia spp.		
Verticillium spp.		
*NOT FOR USE IN CALIFORNIA		
HERBS AND SPICES – FOLIAR APPLICATION Includes cultivars, varieties and/or hybrids of these commodities.		
TI Diversity	Rate	Rate when Tank Mixed
Target Diseases	(qt/acre)	(qt/acre)
Alternaria Leaf Blight - Alternaria spp.		
Anthracnose - Colletotrichum spp.	0.4	4.4
Bacterial Blight - Pseudomonas syringae Botrytis - Botrytis spp.	2 - 4	1 - 4
Sclerotinia spp.		
HERBS AND SPICES – SOIL APPLICATION		
Includes cultivars, varieties and/or hybrids of these commodities.		
Target Diseases	Rate (qt/acre)	Rate when Tank Mixed (qt/acre)
Fusarium spp.	, ,	,,,,,
Phytophthora spp.		
Pythium spp.	2 - 4	1 - 4
Verticillium spp.		
Verticillium spp.	2-4	

Target Diseases	Rate (qt/acre)	Rate when Tank Mixed (qt/acre)
Downy Mildew - <i>Peronospora</i> spp.	2 - 4	1 - 4
Powdery Mildew - Sphaerotheca macularis	2 7	' '
Crop Specific Instructions: Coverage will vary with the size of the vines and the type of spray equipmen coverage.	t. Apply adequate spray volume	to achieve complete spray
HOPS – SOIL APPLICATION		
Target Diseases	Rate (qt/acre)	Rate when Tank Mixed (qt/acre)
Fusarium spp.		
Phytophthora spp.		
Pythium spp.	2 - 4	1 - 4
Rhizoctonia spp.		
Verticillium spp.		
LEAFY VEGETABLES (EXCEPT BRASSICA) – FOLIAR APPLICATION Includes cultivars, varieties and/or hybrids of these commodities.		
·	Rate	Rate when Tank Mixed
Target Diseases	(qt/acre)	(qt/acre)
Anthracnose - Colletotrichum spp.		
Bacterial Blight / Bacterial Leaf Spot - Xanthomonas spp.		
Botrytis spp.		
Downy Mildew - Bremia lactucae, Peronospora spp.		
Powdery Mildew - Erysiphe cichoracearum	2 - 4	1 - 4
Sclerotinia Head and Leaf Drop / Pink Rot - Sclerotinia spp.		
Spinach Bacterial Leaf Spot - <i>Pseudomonas syringae</i> White Rust* - <i>Albugo occidentalis</i>		
*NOT FOR USE IN CALIFORNIA		
NOT FOR USE IN CALIFORNIA		
LEAFY VEGETABLES (EXCEPT BRASSICA) – SOIL APPLICATION Includes cultivars, varieties and/or hybrids of these commodities.		
Target Diseases	Rate (qt/acre)	Rate when Tank Mixed (qt/acre)
Fusarium spp.		
Phytophthora spp.		
Pythium spp.	2 - 4	1 - 4
Rhizoctonia spp.		
Sclerotinia spp. Verticillium spp.		
vertiennum opp.		

Target Diseases	Rate (qt/acre)	Rate when Tank Mixed (qt/acre)
Asian Soybean Rust* - Phakospora pachyrhizi		
Bacterial Pustule - Xanthomonas spp.		
Downy Mildew - Peronospora manshurice		
Gray Mold (Botrytis Blight) - <i>Botrytis</i> spp.		
Leaf spot - Cercospora spp.	0.5 - 4	0.5 - 4
Powdery Mildew - <i>Erysiphe</i> spp.		
Rust - Uromyces appendiculatus, Puccinia spp.		
White Mold (Sclerotinia Stem Rot) - Sclerotinia sclerotiorum *NOT FOR USE IN CALIFORNIA		
LEGUME VEGETABLES (EXCEPT SOYBEAN) – SOIL APPLICATION Includes cultivars, varieties and/or hybrids of these commodities.		
Target Diseases	Rate (qt/acre)	Rate when Tank Mixed (qt/acre)
Aphanomyces spp.*		
Fusarium spp.		
Macrophomina spp.		
Phytophthora spp.	0.5 - 4	0.5 - 4
Pythium spp.	0.5 4	0.0 4
Rhizoctonia spp.		
Verticillium spp.		
*NOT FOR USE IN CALIFORNIA		
MINT – FOLIAR APPLICATION		
Target Diseases	Rate (qt/acre)	Rate when Tank Mixed (qt/acre)
Downy Mildew - Peronospora spp.		
Powdery Mildew - Erysiphe spp.	2 - 4	1 - 4
Rust - Puccini amenthae		
MINT – SOIL APPLICATION		
Target Diseases	Rate (qt/acre)	Rate when Tank Mixed (qt/acre)
Fusarium spp.		
Phytophthora spp.		
Pythium spp.	2 - 4	1 - 4
Rhizoctonia spp.		
Verticillium spp.		

	Target Diseases	Rate (qt/acre)	Rate when Tank Mixed (qt/acre)
Bacterial Wilt*	•	1	1 1
Spring Black Stem *		2 - 4	1 - 4
White Mold (Sclerontinia Ste	m Rot) – Sclerotinia sclerotiorum	2 - 4	1 - 4
*NOT FOR USE IN CALIFORNIA	Α		
NONGRASS ANIMAL FEED			
(FORAGE, FODDER, STRAV	N AND HAY) nd/or hybrids of these commodities.		
iliciuuds cultivals, valietids ai	na/or riybrius or these commountes.	Rate	Rate when Tank Mixed
	Target Diseases	(qt/acre)	(qt/acre)
Aphanomyces spp.*	Pythium spp.		1 1
Fusarium spp.	Rhizoctonia spp.		
Macrophomina spp.	Verticillium spp.	1 - 4	1 - 4
Phytophthora spp.	*NOT FOR USE IN CALIFORNIA		
Includes cultivars, varieties ar	COTTON) – FOLIAR APPLICATION nd/or hybrids of these commodities.		
Includes cultivars, varieties ar	nd/or hybrids of these commodities.	Rate (gt/acre)	
Includes cultivars, varieties ar  Bacterial Pustule - Xanthomo	nd/or hybrids of these commodities.  Target Diseases	Rate (qt/acre)	Rate when Tank Mixed (qt/acre)
,	nd/or hybrids of these commodities.  Target Diseases  onas spp		
Bacterial Pustule - Xanthomo	Target Diseases onas spp nas spp.		
Bacterial Pustule - Xanthomo Bacterial Speck - Pseudomoi	Target Diseases onas spp nas spp. nes		
Bacterial Pustule - Xanthomo Bacterial Speck - Pseudomoi Brown Spot* - Septoria glycii	Target Diseases onas spp nas spp. nes a manshurica		
Bacterial Pustule - Xanthomo Bacterial Speck - Pseudomor Brown Spot* - Septoria glycir Downy Mildew - Peronospora Leaf Spot* - Corynespora cas	Target Diseases onas spp nas spp. nes a manshurica	(qt/acre)	(qt/acre)
Bacterial Pustule - Xanthomo Bacterial Speck - Pseudomor Brown Spot* - Septoria glycir Downy Mildew - Peronospora Leaf Spot* - Corynespora cas	Target Diseases onas spp nas spp. nes a manshurica risiicola orthe phaseolorum var. sojae, Phomopsis longicolla	(qt/acre)	
Bacterial Pustule - Xanthomo Bacterial Speck - Pseudomor Brown Spot* - Septoria glycir Downy Mildew - Peronospora Leaf Spot* - Corynespora cas Pod and Stem Blight* - Diapo Rust* - Albugo spp., Puccinia	Target Diseases onas spp nas spp. nes a manshurica risiicola orthe phaseolorum var. sojae, Phomopsis longicolla	(qt/acre)	(qt/acre)

Includes cultivars, varieties and/or hybrids of these commodities.	Rate	Rate when Tank Mixed
Target Diseases	(qt/acre)	(qt/acre)
Clubroot* - Plasmodiophora brassicae		
Fusarium spp.		
Phytophthora spp.		
Pythium spp.	0.5 - 4	0.5 - 4
Rhizoctonia spp.		
Verticillium spp.		
*NOT FOR USE IN CALIFORNIA		
OLIVE – FOLIAR APPLICATION (including those grown for oil production)		
Target Diseases	Rate (gt/acre)	Rate when Tank Mixed (gt/acre)
Leaf Spot* - Cercospora cladosporioides	(quadro)	(quuoic)
Olive Knot* - Pseudomonas savastanoi	2 - 4	1 - 4
*NOT FOR USE IN CALIFORNIA	2-4	1-4
OLIVE – SOIL APPLICATION (including those grown for oil production)		
Target Diseases	Rate (qt/acre)	Rate when Tank Mixed (qt/acre)
Fusarium spp.		
Phytophthora spp.		
Rhizoctonia spp.	2 - 4	1 - 4
Pythium spp.		
Verticillium spp.		
PEANUT – FOLIAR APPLICATION (including those grown for oil production)		
	Rate	Rate when Tank Mixed
Target Diseases	(qt/acre)	(qt/acre)
Early Leaf Spot - <i>Cercospora</i> spp.		
Late Leaf Spot - Cercosporidium personatum		
Rust* - Puccinia arachidis		
Sclerotinia - Sclerotinia spp.	1 - 4	1 - 4
Web Blotch* - Phoma arachidicola		
White Mold - Sclerotium rolfsii		
*NOT FOR USE IN CALIFORNIA		1

Target Diseases	Rate (qt/acre)	Rate when Tank Mixed (qt/acre)
Aspergillus spp.*		
Cylindrocladium Black Rot*		
Fusarium spp.		
Phytophthora spp.		
Pythium spp.	1 - 4	1 - 4
Rhizoctonia spp.		
Verticillium spp.		
White Mold - Sclerotium rolfsii		
*NOT FOR USE IN CALIFORNIA		
POME FRUIT – FOLIAR APPLICATION Includes cultivars, varieties and/or hybrids of these commodities.		
Target Diseases	Rate (qt/acre)	Rate when Tank Mixed (qt/acre)
Bitter Rot - Colletotrichum spp.		
Bot Rot - Botryosphaeria dothidea		
Brooks Spot - Mycosphaerella pomi		
Bull's Eye Rot* - Neofabraea spp.		
Cedar Apple Rust* - Gymnosporangium juniperi-virginianae		
Fire Blight - Erwinia amylovora	2 - 4	1 - 4
Flyspeck - Schizothyrium pomi		
Powdery Mildew - Podosphaera leucotricha		
Sooty Blotch - Gloeodes pomigena		
Scab - Venturia spp.		
*NOT FOR USE IN CALIFORNIA		
POME FRUIT – SOIL APPLICATION Includes cultivars, varieties and/or hybrids of these commodities.		
·	Rate	Rate when Tank Mixed
Target Diseases	(qt/acre)	(qt/acre)
Fusarium spp.		
Phytophthora spp.		
Pythium spp.	2 - 4	1 - 4
Rhizoctonia spp.		
Verticillium spp.		

Torrest Discoses	Rate	Rate when Tank Mixed
Target Diseases Heart Rot*- Alternaria spp.	(qt/acre)	(qt/acre)
	2 - 4	1 - 4
*NOT FOR USE IN CALIFORNIA		
POMEGRANATE – SOIL APPLICATION		
T1 D'	Rate	Rate when Tank Mixed
Target Diseases Fusarium spp.*	(qt/acre)	(qt/acre)
Phytophthora spp.*		
Pythium spp.*	2 - 4	1 - 4
Rhizoctonia spp.*		
Verticillium spp.*		
*NOT FOR USE IN CALIFORNIA		
ROOT AND TUBER VEGETABLES – FOLIAR APPLICATION (INCLUDING LEAVES OF ROOT AND TUBER VEGETABLES) Includes cultivars, varieties and/or hybrids of these commodities.		
Target Diseases	Rate (qt/acre)	Rate when Tank Mixed (qt/acre)
Aerial Stem Rot - Erwinia carotovora		
Aerial Stem Rot - <i>Erwinia carotovora</i> Alternaria Leaf Blight / Black Rot / Black Crown Rot - <i>Alternaria</i> spp.		
Alternaria Leaf Blight / Black Rot / Black Crown Rot - Alternaria spp.  Bacterial Leaf Spot / Leaf Blight - Xanthomonas spp.		
Alternaria Leaf Blight / Black Rot / Black Crown Rot - Alternaria spp.  Bacterial Leaf Spot / Leaf Blight - Xanthomonas spp.  Black Dot - Colletotrichum spp.		
Alternaria Leaf Blight / Black Rot / Black Crown Rot - Alternaria spp. Bacterial Leaf Spot / Leaf Blight - Xanthomonas spp. Black Dot - Colletotrichum spp. Downy Mildew - Peronospora spp.		
Alternaria Leaf Blight / Black Rot / Black Crown Rot - Alternaria spp. Bacterial Leaf Spot / Leaf Blight - Xanthomonas spp. Black Dot - Colletotrichum spp. Downy Mildew - Peronospora spp. Early Blight - Alternaria solani		
Alternaria Leaf Blight / Black Rot / Black Crown Rot - Alternaria spp.	2 - 4	1 - 4
Alternaria Leaf Blight / Black Rot / Black Crown Rot - Alternaria spp. Bacterial Leaf Spot / Leaf Blight - Xanthomonas spp. Black Dot - Colletotrichum spp. Downy Mildew - Peronospora spp. Early Blight - Alternaria solani Gray Mold - Botrytis spp. Late Blight - Phytophthora infestans	2 - 4	1 - 4
Alternaria Leaf Blight / Black Rot / Black Crown Rot - Alternaria spp. Bacterial Leaf Spot / Leaf Blight - Xanthomonas spp. Black Dot - Colletotrichum spp. Downy Mildew - Peronospora spp. Early Blight - Alternaria solani Gray Mold - Botrytis spp. Late Blight - Phytophthora infestans Leaf Spot - Cercospora spp	2 - 4	1 - 4
Alternaria Leaf Blight / Black Rot / Black Crown Rot - Alternaria spp. Bacterial Leaf Spot / Leaf Blight - Xanthomonas spp. Black Dot - Colletotrichum spp. Downy Mildew - Peronospora spp. Early Blight - Alternaria solani Gray Mold - Botrytis spp. Late Blight - Phytophthora infestans Leaf Spot - Cercospora spp Powdery Mildew - Erysiphe spp.	2 - 4	1 - 4
Alternaria Leaf Blight / Black Rot / Black Crown Rot - Alternaria spp. Bacterial Leaf Spot / Leaf Blight - Xanthomonas spp. Black Dot - Colletotrichum spp. Downy Mildew - Peronospora spp. Early Blight - Alternaria solani Gray Mold - Botrytis spp. Late Blight - Phytophthora infestans Leaf Spot - Cercospora spp Powdery Mildew - Erysiphe spp. Ramularia* - Ramularia spp.	2 - 4	1 - 4
Alternaria Leaf Blight / Black Rot / Black Crown Rot - Alternaria spp. Bacterial Leaf Spot / Leaf Blight - Xanthomonas spp. Black Dot - Colletotrichum spp. Downy Mildew - Peronospora spp. Early Blight - Alternaria solani Gray Mold - Botrytis spp.	2 - 4	1 - 4

Target Diseases	Rate (qt/acre)	Rate when Tank Mixed (qt/acre)
Aphanomyces spp. *		
Clubroot* - Plasmodiophora brassicae		
Colletotrichum spp.		
Erwinia spp.		
Fusarium spp.		
Macrophomina spp.		
Phytophthora spp.	2 - 4	1 - 4
Pythium spp.		
Rhizoctonia spp.		
Sclerotium rolfsii		
<i>Verticillium</i> spp.		
Common Scab - Streptomyces scabies		
*NOT FOR USE IN CALIFORNIA		
SOYBEANS – FOLIAR APPLICATION		
Target Diseases	Rate (gt/acre)	Rate when Tank Mixed (qt/acre)
Asian Soybean Rust* - Phakospora pachyrhizi	(quuoit)	(quuoic)
Bacterial Pustule - Xanthomonas spp.		
Brown Spot - Septoria glycines		
Downy Mildew - Peronospora manshurice		
Gray Mold (Botrytis Blight) - <i>Botrytis</i> spp.		
Leaf spot - <i>Cercospora</i> spp.	0.5 - 4	0.5 - 4
Powdery Mildew - <i>Erysiphe</i> spp.		
Rust - Uromyces appendiculatus, Puccinia spp.		
White Mold (Sclerotinia Stem Rot) - Sclerotinia sclerotiorum		
*NOT FOR USE IN CALIFORNIA		
SOYBEANS – SOIL APPLICATION	 	ı
	Rate	Rate when Tank Mixed
Target Diseases	(qt/acre)	(qt/acre)
A <i>phanomyces</i> spp.*		
Fusarium spp.		
Macrophomina spp.		
Phytophthora spp.	0.5 - 4	0.5 - 4
Pythium spp.	0.5 - 4	0.0 - 4
Rhizoctonia spp.		
Verticillium spp.		

Target Diseases	Rate (gt/acre)	Rate when Tank Mixed (gt/acre)
Alternaria Spot / Fruit Rot - Alternaria alternata	(42.000)	(44.00.0)
Bacterial Leaf Spot / Bacterial Spot - Xanthomonas spp.		
Bacterial Canker - Pseudomonas spp.		
Brown Rot Blossom Blight - Monilinia laxa		
Fruit Brown Rot - Monilinia fructicola		
Gray Mold - Botrytis cinerea	0.4	4.4
Anthracnose - Colletotrichum spp.	2 - 4	1 - 4
Cherry Leaf Spot - Blumeriella jaapii		
Powdery Mildew - Sphaerotheca pannosa, Podosphaera spp.		
Rusty Spot - Podosphera leucotricha		
Scab - Cladosporium carpophilum		
Shot Hole - Wilsonomyces carpophilus		
Includes cultivars, varieties and/or hybrids of these commodities.  Target Diseases	Rate (qt/acre)	Rate when Tank Mixed (qt/acre)
Fusarium spp.		
Phytophthora spp.		
Pythium spp.	2 - 4	1 - 4
Rhizoctonia spp.		
Verticillium spp.		
STRAWBERRY – FOLIAR APPLICATION		
Target Diseases	Rate (qt/acre)	Rate when Tank Mixed (qt/acre)
Angular Leaf Spot - Xanthomonas fragariae		
Anthracnose - Colletotrichum acutatum		
Botrytis / Gray Mold - Botrytis spp.	2 - 4	1 - 4
Common Leaf Spot* - Ramularia tulasneii	2-4	1-4
Powdery Mildew - Sphaerotheca macularis, Erysiphe spp.		
*NOT FOR USE IN CALIFORNIA		

Target Diseases	Rate (qt/acre)	Rate when Tank Mixed (qt/acre)
Angular Leaf Spot* - Xanthomonas fragariae		
Black Root Rot (complex)		
Macrophomina spp.		
Phytophthora spp.	2 - 4	1 - 4
Verticillium Wilt	2 - 4	1-4
Rhizoctonia spp.		
Fusarium spp.		
*NOT FOR USE IN CALIFORNIA		
SUGARCANE – FOLIAR APPLICATION		
Town I Diversity	Rate	Rate when Tank Mixed
Target Diseases	(qt/acre)	(qt/acre)
Gumming disease* - Xanthomonas spp.		
Rust* - Puccinia melanocephela	2 - 4	1 - 4
*NOT FOR USE IN CALIFORNIA		
SUGARCANE – SOIL APPLICATION		
	Rate	Rate when Tank Mixed
Target Diseases	(qt/acre)	(qt/acre)
Phytophthora spp.		
Pythium spp.	1 - 4	1 - 4
Rhizoctonia spp.		
TOBACCO – FOLIAR APPLICATION		
	Rate	Rate when Tank Mixed
Target Diseases	(qt/acre)	(qt/acre)
Blue Mold - Peronospora spp.	2 - 4	1 - 4
TOBACCO – SOIL APPLICATION		
	Rate	Rate when Tank Mixed
Target Diseases	(qt/acre)	(qt/acre)
Black Shank - Phytophthora spp.	<u> </u>	
Fusarium spp.		
Pythium spp.	2 - 4	1 - 4
Rhizoctonia spp.		

Includes cultivars, varieties and/or hybrids of these commodities.	Deta	Rate when Tank Mixed
Target Diseases	Rate (gt/acre)	(qt/acre)
Alternaria Leaf Spot - <i>Alternaria alternata</i>	(44.00.0)	(42.555)
Anthracnose - Colletotrichum spp.		
Bacterial Canker - Pseudomonas syringae		
Bacterial Spot - Xanthomonas spp.		
Botryosphaeria Blight - Botryosphaeria dothidea		
Brown Rot - Monilinia spp.		
Pecan Scab- Cladosporium caryigenum	2 - 4	1 - 4
Powdery Mildew - Sphaerotheca pannosa, Podosphaera spp.		
Rusty Spot - Podosphera leucotricha		
Scab - Cladosporium spp		
Shot Hole - Wilsonomyces carpophilus		
Walnut Blight - Xanthomonas campestris		
TREE NUTS – SOIL APPLICATION		
Includes cultivars, varieties and/or hybrids of these commodities.		
,,,,,,,,,,,,,,,,,,,,,,,,,,,,,,,,,,,,,,	Rate	Rate when Tank Mixed
Target Diseases	(qt/acre)	(qt/acre)
Fusarium spp.		
Phytophthora spp.		
Pythium spp.	2 - 4	1 - 4
Rhizoctonia spp.		
Verticillium spp.		
TROPICAL FRUIT	S	
AVOCADO AND MANGO – FOLIAR APPLICATION		
	Rate	Rate when Tank Mixed
Target Diseases	(qt/acre)	(qt/acre)
Anthracnose - Colletotrichum spp.		
Bacterial Canker - Xanthomonas campestris	2 - 4	1 - 4
Scab* - Sphaceloma spp.		
*NOT FOR USE IN CALIFORNIA		
AVOCADO AND MANGO – SOIL APPLICATION		
<b>*</b>	Rate	Rate when Tank Mixed
Target Diseases	(qt/acre)	(qt/acre)
Fusarium spp.		
Phytophthora spp.		
Pythium spp.	2 - 4	1 - 4
Rhizoctonia spp.		

Target Diseases	Rate (qt/acre)	Rate when Tank Mixed (qt/acre)
Anthracnose - Colletotrichum spp. Bacterial Canker - Erwinia spp.	2 - 4	1 - 4
PAPAYA – SOIL APPLICATION		
Target Diseases	Rate (qt/acre)	Rate when Tank Mixed (qt/acre)
Fusarium spp. Phytophthora spp. Pythium spp. Rhizoctonia spp. Verticillium spp.	2 - 4	1 - 4
PINEAPPLE – FOLIAR APPLICATION		
Target Diseases	Rate (qt/acre)	Rate when Tank Mixed (qt/acre)
Anthracnose - Colletotrichum spp.	2 - 4	1 - 4
PINEAPPLE – SOIL APPLICATION		
Target Diseases	Rate (qt/acre)	Rate when Tank Mixed (qt/acre)
Fusarium spp. Phytophthora spp. Pythium spp. Rhizoctonia spp. Verticillium spp.	2 - 4	1 - 4
BANANAS AND PLANTAINS – FOLIAR APPLICATION		
Target Diseases	Rate (qt/acre)	Rate when Tank Mixed (qt/acre)
Sigatoka - Mycosphaerella fijiensis	2 - 4	1 - 4
BANANAS AND PLANTAINS – SOIL APPLICATION		
Target Diseases	Rate (qt/acre)	Rate when Tank Mixed (qt/acre)
Fusarium spp. Phytophthora spp. Pythium spp. Rhizoctonia spp. Verticillium spp.	2 - 4	1 - 4

Target Diseases	Rate (qt/acre)	Rate when Tank Mixed (qt/acre)
Bacterial Blight - Pseudomonas spp.	, i	,,,,,,,,,,,,,,,,,,,,,,,,,,,,,,,,,,,,,,,
Botrytis Fruit Rot - Botrytis cinerea	2 - 4	1 - 4
Sclerotinia - Sclerotinia sclerotiorum		
KIWI – SOIL APPLICATION		
Target Diseases	Rate (qt/acre)	Rate when Tank Mixed (qt/acre)
Fusarium spp.	(42.00.0)	(45.50)
Phytophthora spp.		
Pythium spp.	2 - 4	1 - 4
Rhizoctonia spp.		
Verticillium spp.		
NATERCRESS – FOLIAR APPLICATION		
Target Diseases	Rate (qt/acre)	Rate when Tank Mixed (qt/acre)
Cercospora Leaf Spot - Cercospora spp.	2 - 4	1 - 4
NATERCRESS – SOIL APPLICATION		
Target Diseases	Rate (qt/acre)	Rate when Tank Mixed (qt/acre)
Fusarium spp.		
Phytophthora spp.		
Pythium spp.	2 - 4	1 - 4
Rhizoctonia spp. Verticillium spp.		
rerucinium spp.		
GRASS SEED PRODUCTION CROPS – FOLIAR APPLICATION ncludes cultivars, varieties and/or hybrids of these commodities.		
Target Diseases	Rate (gt/acre)	Rate when Tank Mixed (qt/acre)
Powdery Mildew - Erysiphe spp.	(17-7)	(1/
Rust* - Puccinia spp.	2 - 4	1 - 4
NOT FOR USE IN CALIFORNIA		

#### GRASS SEED PRODUCTION CROPS – SOIL APPLICATION

Includes cultivars, varieties and/or hybrids of these commodities.

Target Diseases	Rate (qt/acre)	Rate when Tank Mixed (qt/acre)
Fusarium spp.		
Phytophthora spp.		
Pythium spp.	1 - 4	1 - 4
Rhizoctonia spp.		
Verticillium spp.		

# STORAGE AND DISPOSAL

Do not contaminate water, food, or feed by storage or disposal.

#### Pesticide storage

Store in a dry area inaccessible to children. Store in original container only, Keep container closed when not in use.

#### Pesticide disposal

To avoid wastes, use all material in this container by application according to label directions. If wastes cannot be avoided, offer remaining product to a waste disposal facility or pesticide disposal program (often such programs are run by state or local governments or by industry).

#### Container handling

For 2.5-gallon plastic containers - Nonrefillable container. Do not reuse or refill this container. Triple rinse container (or equivalent) promptly after emptying. Triple rinse as follows: Empty the remaining contents into application equipment or mix tank and drain for 10 seconds after the flow begins to drip. Fill the container ¼ full with water and recap. Shake for 10 seconds. Pour rinsate into application equipment or a mix tank or store rinsate for later use or disposal. Drain for 10 seconds after the flow begins to drip. Repeat this procedure two more times. Then offer for recycling if available, or puncture and dispose of in a sanitary landfill or by incineration. Do not burn, unless allowed by state and local ordinances. If burned, stay out of smoke.

For 30-gallon plastic containers - Nonrefillable container. Do not reuse or refill this container. Triple rinse container (or equivalent) promptly after emptying. Triple rinse as follows: Empty the remaining contents into application equipment or mix tank. Fill the container ¼ full with water. Replace and tighten closures. Tip container on its side and roll it back and forth, ensuring at least one complete revolution, for 30 seconds. Stand the container on its end and tip it back and forth several times. Empty rinsate into application equipment or a mix tank or store rinsate for later use or disposal. Repeat this procedure two more times. Then offer for recycling if available, or puncture and dispose of in a sanitary landfill or by incineration. Do not burn, unless allowed by state and local ordinances. If burned, stay out of smoke.

For 110-gallon or larger returnable mini-bulk containers - Return empty container for reuse. Refillable container. Refill this container with pesticide only. Do not reuse this container for any other purpose. Cleaning the container before final disposal is the responsibility of the person disposing of the container. Cleaning before refilling is the responsibility of the refiller. To clean the container before final disposal, empty the remaining contents from this container into application equipment or mix tank. Fill the container about 10 percent full with water. Agitate vigorously or recirculate water with the pump for 2 minutes. Pour or pump rinsate into application equipment or rinsate collection system. Repeat this rinsing procedure two more times. Then offer for recycling if available, or puncture and dispose of in a sanitary landfill or by incineration. Do not burn, unless allowed by state and local ordinances. If burned, stay out of smoke.

#### IMPORTANT: READ BEFORE USE

Read the entire Directions for Use, Conditions, Disclaimer of Warranties and Limitations of Liability before using this product. If terms are not acceptable, return the unopened product at once for a refund of the purchase price.

By using this product, user or buyer accepts the following Conditions, Disclaimer of Warranties, and Limitations of Liability. These terms may only be modified by a written document signed by a duly authorized representative of Bayer CropScience LP.


FOR SEED TREATMENT ONLY: Treatment of highly mechanically damaged seed, or seed of known low vigor and poor quality, may result in reduced germination and/or reduction of seed and seedling vigor. Treat and conduct germination tests on a small portion of seed before, committing the total seed lot to a selected chemical treatment. Due to seed quality conditions beyond the control of Bayer CropScience LP, no claims are made to quarantee germination of carry-over seed.


CONDITIONS: The directions for use of this product are believed to be adequate and must be followed carefully. However, it is impossible to eliminate all risks associated with the use of this product. Crop injury, ineffectiveness or other unintended consequences may result because of such factors as weather conditions, presence of other materials, or the manner of use or application, all of which are beyond the control of Bayer CropScience LP. All such risks shall be assumed by the user or buyer.


DISCLAIMER OF WARRANTIES: TO THE EXTENT CONSISTENT WITH APPLICABLE LAW, BAYER CROPSCIENCE LP MAKES NO OTHER WARRANTIES, EXPRESS OR IMPLIED, OF MERCHANTABILITY OR OF FITNESS FOR A PARTICULAR PURPOSE OR OTHERWISE, THAT EXTEND BEYOND THE STATEMENTS MADE ON THIS LABEL. No agent of Bayer CropScience LP is authorized to make any warranties beyond those contained herein or to modify the warranties contained herein. TO THE EXTENT CONSISTENT WITH APPLICABLE LAW, BAYER CROPSCIENCE LP DISCLAIMS ANY LIABILITY WHATSOEVER FOR SPECIAL, INCIDENTAL OR CONSEQUENTIAL DAMAGES RESULTING FROM THE USE OR HANDLING OF THIS PRODUCT.

LIMITATIONS OF LIABILITY: TO THE EXTENT CONSISTENT WITH APPLICABLE LAW THE EXCLUSIVE REMEDY OF THE USER OR BUYER FOR ANY AND ALL LOSSES, INJURIES OR DAMAGES RESULTING FROM THE USE OR HANDLING OF THIS PRODUCT, WHETHER IN CONTRACT, WARRANTY, TORT, NEGLIGENCE, STRICT LIABILITY OR OTHERWISE, SHALL NOT EXCEED THE PURCHASE PRICE PAID, OR AT BAYER CROPSCIENCE LP'S ELECTION, THE REPLACEMENT OF PRODUCT.

Bayer, Bayer Cross and Serenade® are registered trademarks of Bayer Group.







Lot No.:



BACILLUS SUBTILIS GROUP BM02 FUNGICIDE



Can be Used for Organic Production

ACTIVE INGREDIENT:

...... 1.34% ...... <u>98.66%</u> TOTAL: 100.00%

\*Contains a minimum of 1 x 109 cfu/g of product

EPA Reg. No. 264-1152

EPA Est. 264-MEX-001

# KEEP OUT OF REACH OF CHILDREN CAUTION

For MEDICAL And TRANSPORTATION Emergencies ONLY Call 24 Hours A Day 1-800-334-7577

For PRODUCT USE Information Call 1-866-99BAYER (1-866-992-2937)

FOR ADDITIONAL PRECAUTIONARY STATEMENTS and DIRECTIONS FOR USE: See Inside Booklet. USE OF PRODUCT INDICATES ACCEPTANCE OF "CONDITIONS FOR SALE AND WARRANTY"

#### FIRST AID

INILIA

- . Move person to fresh air.
- INHALED: If person is not breathing, call 911 or an ambulance, then give artificial respiration, preferably by mouth-to-mouth, if possible.
  - Call a poison control center or doctor for further treatment advice.

In case of emergency call toll free the Bayer CropScience Emergency Response Telephone No. 1-800-334-7577.

Have a product container or label with you when calling a poison control center or doctor, or going for treatment.

#### PRECAUTIONARY STATEMENTS

# HAZARDS TO HUMANS AND DOMESTIC ANIMALS CAUTION

- Harmful if inhaled. Avoid breathing spray mist.
- Remove and wash contaminated clothing before reuse.

#### **DIRECTIONS FOR USE**

It is a violation of Federal law to use this product in a manner inconsistent with its labeling.

Read the entire label before using this product.

# STORAGE AND DISPOSAL

Do not contaminate water, food, or feed by storage or disposal.

#### Pesticide storage

Store in a dry area inaccessible to children. Store in original container only. Keep container closed when not in use.

#### Pesticide disposal

To avoid wastes, use all material in this container by application according to label directions. If wastes cannot be avoided, offer remaining product to a waste disposal facility or pesticide disposal program (often such programs are run by state or local governments or by industry).

#### Container handling

For 110-gallon or larger returnable mini-bulk containers - Return empty container for reuse. Refillable container. Refill this container with pesticide only. Do not reuse this container for any other purpose. Cleaning the container before final disposal is the responsibility of the person disposing of the container. Cleaning before refilling is the responsibility of the refiller. To clean the container before final disposal, empty the remaining contents from this container into application equipment or mix tank. Fill the container about 10 percent full with water. Agitate vigorously or recirculate water with the pump for 2 minutes. Pour or pump rinsate into application equipment or rinsate collection system. Repeat this rinsing procedure two more times. Then offer for recycling if available, or puncture and dispose of in a sanitary landfill or by incineration. Do not burn, unless allowed by state and local ordinances. If burned, stay out of smoke.

Produced for

Bayer CropScience LP

800 N. Lindbergh Blvd.

St. Louis, MO 63167

Serenade® is a registered trademark of Bayer Group.

©2022 Bayer Group. All rights reserved.

Product of Mexico

Bayer

Net Contents: 264 Gal (1000 L)

US60384434H 220217H 12/22