## **Seed Plate Guide**

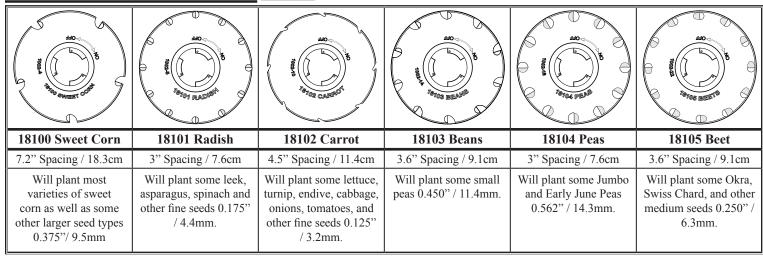
This is a list of all the seed plates currently produced for the 1001-B Precision Garden Seeder. Custom seed plates are available by calling Customer Service





- ☑ The 1001-B Precision Garden Seeder will travel **36"/91.4cm** for one revolution of the seed plate.
- ☑ Custom seed fitting can be easily accomplished by partially filling the seed cups of a larger seed plate using bees wax. Spacing changes can be made by filling the seed cup fully with bees wax to get the desired spacing.
- ☑ If you have problems with small seeds getting behind the seed plate, dip the seed plate in soapy water then let air dry. This should solve your problem.

## STANDARD SEED PLATES PT. #60009

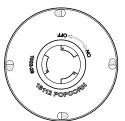


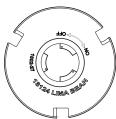
## OPTIONAL SEED PLATES PT. #60010











Not included in					
#60010					
Serror BL Diff.					
Tenos BLANS					

18108 Light Carrot	18109 Broccoli	18110 Cucumber	18112 Popcorn	18124 Lima Bean	<u> 18106 Blank Plate</u>	
4.5" Spacing / 11.4cm	1" Spacing / 2.5cm	9" Spacing / 22.9cm	9" Spacing / 22.9cm	12" Spacing / 30.5cm	The blank seed plate	
Will plant light lettuce, turnip, rutabaga, light cabbage, mustard, kale, and other fine seeds 0.150" / 3.8mm.	Will plant mustard, cabbage, cauliflower, turnip, rutabaga, and other fine seeds 0.100" / 2.5mm.	Will plant some pumpkin, gourds, squash, and other flat seeds 0.312" / 8mm.	Will plant medium sized seeds of a size less than 0.250" / 6.3mm.	Will plant peanuts and other large seeds 0.625" / 15.9mm.	allows you to make a custom seed plate with spacing and seed size that you determine.  NOT INCLUDED IN OPTIONAL SET	

## **Blank seed plate construction:**

The 18106 Blank seed plate can be used to produce a custom plate at home. You will need to be able to use a small file or grinder to "carve" the cups into the plastic plate, or in some cases use epoxy to glue a cup onto the blank plate for larger seeds.

If you have any questions, please call 800-294-0671 or email sales@earthway.com.

